



PRODUCT CODE: XTND2K30

XTND2K30-V1-04092020

CONTENTS

Box contents, system introduction and system features	2
Connections	3
Setting up IR and wiring diagram	4
Cables and wiring	5
Setup / Specifications	6
EDID Management	7
Guarantee	8-9

IN THE BOX

1x XTND2K30 Transmitter

1x XTND2K30 Receiver

1x IR RX

1x IR TX

1x 5V/1A DC PSU

SYSTEM: XTND2K30

An ultra lightweight, palm-sized HDMI extender set supporting all resolutions up to Full HD 1080p 60Hz content uncompressed up to 30 metres over one twisted pair Cat cable. Control of the transmitter source is made possible via a return IR channel and included IR cabling.

The transmitter incorporates a HDMI loop/splitter out port for connecting a second display, or for daisy-chaining additional extenders in series. PoE power means the receiver is powered via the Cat cable.

Please fully read and adhere to the setup information and operational instructions contained within this installation manual.

SYSTEM FEATURES

Supports all resolutions up to and inc. Full HD 1080p 60Hz up to 30m

Supports LPCM 7.1ch, Dolby TrueHD, Dolby Digital Plus and DTS-HD Master audio

HDMI loop port on TX

Return IR control channel (RX>TX)

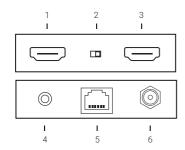
Uncompressed HDMI TMDS signal transmission

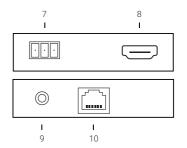
Fix EDID settings

XTND2K30 TX / RX

- 1. "HDMI Input port": Connect a HDMI source e.g. a Blu-Ray player, with a HDMI Cable.
- 2. "EDID Switch": See Page 7
- 3. "Local HDMI Port": Connect a local display or secondary device to this port via HDMI cable
- 4. "IR (OUT)": Plug the supplied IR TX into this port
- 5. "Cat 5e/6 output": Connect the CAT 5e/6 cabling run from the receiver to this port
- 6. "DC5V1A": Connect the included DC5V1A power supply

- 7. "Short Run Adjust": See Page 7
- 8. "HDMI Output port": Connect a HDMI display or projector
- 9. "IR (IN)": Plug the supplied IR RX into this port
- 10. "Cat 5e/6 input": Connect the CAT 5e/6 cabling run from the transmitter to this port



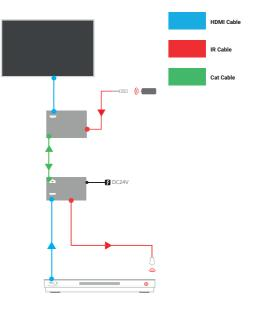


SETTING UP IR CONTROL

The XTND2K30 backwards IR, this allows IR signals to be passed through the installed CAT cable from the display to the source device.

SOURCE CONTROL VIA IR (BACKWARDS IR)

- 1. Plug IR Transmitter TX into the 3.5mm jack port labelled IR OUT on the XTND2K30 Transmitter
- 2. Place IR Transmitter TX bud (small circular part) in front of the IR eye of the source (where you would normally point the remote to control the HDMI source device).
- 3. Plug IR Receiver RX into the 3.5mm jack port labelled IR IN on the XTND2K30 Receiver.
- Place IR Receiver at or near the display (position it close to where you would usually point your remote to turn your TV on or off).



CABLES & WIRING

Notes on your network cabling

Currently you can use Cat5e, Cat6, Cat6e, Cat6a, Cat7 or Cat7a with HDA products. DO NOT USE COPPER CLAD ALUMINIUM (CCA) Cat 5/6/7 CABLE.

The baseline cable standard for HDanywhere systems is Cat5e. Greater distances and reliability can be achieved by using Cat6, or slightly better still with the Cat7, which have thicker copper cores and shielding for easier signal transfer.

Optimum performance

Whichever network cable type you choose, ensure that the main wiring architecture is 'solid core', not stranded 'patch' cabling. Patch cabling can be used for the last few metres of a run (say from a wallplate) but should be avoided over the longer runs as signal transfer over stranded cores is heavily reduced. The use of pre-made leads is not recommended unless you can be absolutely sure of their construction credentials (i.e. solid core 568B). For absolute optimum performance, use a single piece of Cat cable terminated directly at the transmitter and the receiver ends. Make sure to use the correct connector types i.e. RJ45 solid core crimp connectors.

Shielded cables

Unlike other systems, shielded FTP cable is not a stipulation. If however you preferred this type of cable please ensure compatible shielded accessories are used. Failure to terminate cable screen at all points can induce interference rather than eliminating it.

Patch panels and wall plates

If the patch panels are terminated correctly, there is minimal loss of distance, however the use of wallplates and patch panels has the potential to cause increased resistance on the cable, introducing pinch points for signal transmission, and could reduce advertised transmission lengths.

TIP – instead of using RJ45 wallplates, use brush plates instead to maintain the neat finish. A search for "brush plates" will yield many results.

Connection termination

Terminate the cabling using RJ45 connectors to the 568B wiring standard (shown below).



Notes on your HDMI cabling

HDANYWHERE recommends using suitably robust, good quality HDMI cables. It is not advised to use passive HDMI cables over 5 metres in length either on the inputs or the outputs of the matrix hub or display receivers.

In circumstances where HDMI cables longer than 5 metres are required, HDA recommends utilising an Active HDMI cable option, optical-fibre or similar.

SETUP

- 1. Power off the display and your HDMI source device
- Connect the unpowered HDMI source to the HDMI input on the XTND using suitably robust HDMI cabling options (i.e. guaranteed to support 6.75Gbps bandwidth).
- Connect the display such as a HDTV or Projector to the HDMI output port on the XTND using suitably robust HDMI cabling options (i.e. guaranteed to support 18Gbps bandwidth).
- 4. Plug in the power for the XTND.
- 5. Power on the HDMI source device followed by the display.
- At this point the display should show the video and audio of the HDMI source device connected to the XTND.

SPECIFICATIONS

TX / RX form factor	Lightweight slender aluminium enclosure with integrated mounting wings
Inputs / outputs	TX HDMI in / RJ45 out / IR 3.5mm jack (out = from RX) RX RJ45 in / HDMI out / IR 3.5mm jack (in = to TX)
Transmission tech.	TMDS
Video bandwidth	165MHz / 6.75Gbps
ESD protection	± 8kV (air-gap discharge) ± 4kV (contact discharge)
Device / Package weight	56 / 700 g
Dimensions (W/D/H)	78 / 67 / 16 mm (TX and RX)
Power	5V/1A DC type connector (US/EU standards, CE/FCC/UL certified)
Operating temperature	32°F to 104°F (0°C to 40°C)
Storage temperature	-4°F to 140°F (-20°C to 60°C)
Relative humidity	20~90 % RH (non-condensing)
Power consumption	9.5W (max)
Guarantee	2 year guarantee
Guarantee	2 year guarantee

EDID MANAGEMENT

An Extended Display Identification Data (EDID) is data sent by a display to describe its capabilities to a HDMI source. For example, it's what enables a modern computer to know what kinds of monitors are connected to it.

The XTND 2K (30m) can copy EDID data from both the local display or the remote display. If the EDID switch is in the 'right' position it will copy EDID data from the local display. In the 'left' position it will copy EDID data from the remote display.

SHORT RUN ADJUST

If you find that your picture quality is low (sparkling or dropping out altogether) you can adjust the short run settings to improve the picture. You can typically assume the correct position of the switches based on the distances shown helow.

Each distance has two positions if one does not work try the other.

The XTND2K30 supports distances above 30m when using resolutions below 1080p.

RECOMMENDED EQ SETTINGS

Position

Cable Length



Under 15m (49.5ft)



15-30m (49.5ft - 99ft)



30-40m (99ft - 132ft)





40-50m (132ft - 164ft)

IMPORTANT INFORMATION

Terms and Policies. including General Data Protection Regulation (GDPR) and other Data Protection Laws.

During the setup process of this device, the HDA Pro (Installer) and End-User are required to agree to a set of terms, conditions, rules, policies and license agreements, including the HDANYWHERE Privacy Policy. These terms. notices and policies are, collectively, the "Agreements". By installing or using this MHUB, you agree to be bound by the Agreements.

EU Conformity

Hereby, HDANYWHERE declares that this HDMI connectivity device is in compliance with the essential requirements and other relevant provisions of the following Directives: 2006/95/EC (LVD Directive): 2004/108/EC (EMC Directive): 1999/5/EC (R&TTE Directive). The full text of the EU declaration of conformity is available in the compliance section at HDANYWHERE.com/legals

Recycling your device properly

In some areas, the disposal of certain electronic devices is regulated. Make sure you dispose of or recycle your device in accordance with your local laws and regulations.









HDANYWHERE I IMITED PRODUCT (2 YEAR) GUARANTEE

WHO WE ARE

1. We are HD CONNECTIVITY LTD trading as HDANYWHERE ("HDA"), a limited company registered under number 06046737 in England and Wales with its registered offices at Unit 23 Link Business Centre, Link Way, Malvern, Worcestershire, WR14 1UO.

OUR GUARANTEE TO YOU

- 2. We, HDANYWHERE warrant to you, the end user [MG1] of the HDA hardware (the "Products") that on the date of delivery of the Products to you, and for a period of 3 years from that date of delivery, the Products shall:
- (a) match any description that has been provided to you:
- (b) be free from any significant defects in their design, the materials used to make them, and the way they are made:
- (c) be of satisfactory quality (within the meaning of the Consumer Rights Act 2015):
- (d) be fit for any purpose held out by us.
- This 3 year period, or, if the period has been extending to 4 years in accordance with paragraph 3, will be the "Guarantee Period". We offer this guarantee to all our customers who are resident and have an address in Great Britain and Northern Ireland, [MG2]

EXTENDING YOUR GUARANTEE

3. On registering your Products with the HDA Cloud, the guarantee offered in paragraph 2 by us will automatically extend for a period of one year, provided that your registration takes place within 30 days from the date of delivery. The one year quarantee extension starts automatically from the date that the original 3 year quarantee ends.

HOW TO CLAIM ON YOUR GUARANTEE AND YOUR REMEDIES

- 4. Subject to paragraphs 5 and 6 of this guarantee, Your sole remedies under Our quarantee to You are as follows:
- (i)Up to 30 days: we will repair or replace your Products or provide you with a full refund of the price of the defective Products at your option.
- Up to 6 Months: we will repair or replace your Products. If we are unable to repair or replace your Products we will provide you with a full refund of the price of the defective Products.

ш

- Up to 3 (4) Years: we will repair or replace your Products. If we are unable to repair or replace your Products we will provide you with a partial refund of the price of the defective Products based upon the devaluation of the Products since the time of purchase.
- In order to claim under the guarantee given to you in paragraph 2 you will need to:
- (a) give us notice in writing of your intention to claim under the guarantee during the Guarantee Period, and do so within a reasonable time after finding that some or all of the Products do not comply with the guarantee set out in paragraph 2;
- (b) show that the Products that you claim are defective, have been examined by a HDA Pro or other authorised or suitably qualified installer, and that they have[MG3] confirmed in writing that the suspected defect in the Products stems solely from a fault in the HDA hardware:
- (c) give us a reasonable opportunity to examine the Products in question;
- (d) provide us with an order number and a dated sales or delivery receipt from an HDA Distributor, HDA Pro or other authorised dealer, reseller or installer of the Products.
- (e) obtain from us in advance of returning the Products a return merchandise authorisation and/or case number[MG4]; and
- (f) (if asked to do so by us) return such Products to our place of business at our cost.

CIRCUMSTANCES WHERE YOUR GUARANTEE DOESN'T APPLY

6. We shall not be liable for the Products' failure to comply with the guarantee set out in paragraph 2 in any of the following events:

- (a) If you make any further use of the Products after giving us notice of an issue in accordance with paragraph 5;
- (b) the defect arises because you failed to follow our oral or written instructions as to
- the storage, installation[MG5], use and maintenance of the Products; (c) the defect arises as a result of your use of the Products with any other software
- or hardware that is not compatible with the Products; (d) the products are used by you for any commercial purpose, including rental or
- demonstrative purposes;
- (e) you alter or repair the Products without the written consent of HDA;
- (f) the defect arises as a result of an act of god, fair wear and tear, or your misuse, abuse, unreasonable use, wilful damage, negligence, or abnormal storage of the Products or by any other causes unrelated to defective hardware or manufacturing;
- (g) where the serial number has been altered, defaced or removed;
- (h) where the warranty seal on the system has been altered, defaced or removed; or (i) where the Products differ from their description as a result of changes made to

ensure they comply with applicable statutory or regulatory requirements.

TRANSFERRING YOUR GUARANTEE TO SOMEONE ELSE

7. [HDA will not accept any liability under such guarantee unless you are the original customer or can produce a letter or chain of letters from the original customer and subsequent customers (where appropriate) transferring the benefit of the guarantee to you.]

PRODUCTS THAT ARE NOT COVERED BY THIS GUARANTEE

8. This guarantee does not cover products sold and clearly marked "as is", "B-grade", or with faults. This guarantee does not apply to any system software that is preinstalled in the HDA hardware, or is subsequently provided via update or upgrade releases. Any and all HDA software is licensed to you under the terms of a separate end user licence agreement found here: [EULA Link]

HOW THIS GUARANTEE WORKS WITH OUR EULA

9. We may void this guarantee if we reasonably believe that the HDA system has been used in a manner that violates terms of our separate End User Licence Agreement (EULA) for the HDA software. You assume all-risk and liabilities associated with the use of third party products in conjunction with the Products.

YOUR STATUTORY RIGHTS

10. This guarantees is in addition to your statutory rights (including under the Consumer Rights Act) which are not affected by this guarantee

GENERAL TERMS OF THIS GUARANTEE

- 11. Except as provided in this guarantee, we shall have no liability to you in respect of the Products' failure to comply with the guarantee set out in paragraph 2.
- 12. We reserve the right to amend or withdraw this guarantee at any time although for the avoidance of doubt any guarantees that are in existence at such a time will be honoured.
- 13. These Conditions shall apply to any repaired or replacement Product supplied by us.

GUARANTEE CONTACT INFORMATION

To contact (support@hdanywhere.com) or call HDANYWHERE Technical Support (call charges will depend on your telephone provider. Please check with your operator for exact charges).

The team is available 9am - 5pm weekdays.

To help us handle your query promptly, please have your invoice number and model SKU and serial ready.

Please give us your feedback

We love to hear ideas for how we might improve our products and your experiences using them. If we can make something better, we will, at the earliest opportunity. Whether that be a software or hardware change. So don't keep it to yourself, let us know. And if your idea gets used - we will credit you publicly and send you a nice gift to say thanks!

HDANYWHERE.com/feedback



HDANYWHERE assumes no responsibility for any inaccuracies that may be contained in this document. In no event will HDANYWHERE be liable for direct, indirect, special, incidental, or consequential damages resulting from any defect or omission in this document, even if advised of the possibility of such damages.

©2020 HD Connectivity Ltd, trading as HDANYWHERE® or its affiliates. All rights reserved. HDANYWHERE and XTND + logos are trademarks of HDANYWHERE® or its affiliates.